# Lafayette Fire Department

Statistical Summary of Responses

***For the Year of 2011***

LAFAYETTE FIRE
DEPARTMENT

2011

| | |
|---|---|
| **MEDICAL** | 1186 |
| **ALARM** | 156 |
| **HAZMAT** | 33 |
| **FIRE** | 29 |
| **OTHER** | 328 |

**"HAZMAT" INCLUDES:**

| | |
|---|---|
| Gas Leaks | 24 |
| Miscellaneous | 9 |

**"OTHER" INCLUDES:**

| | |
|---|---|
| Lift Assist | 69 |
| Blood Draw | 51 |
| Lock Out Assist | 29 |
| Elevator Issue | 3 |
| Water Leak | 15 |
| Smoke / Odor | 94 |
| Miscellaneous | 67 |

| | |
|---|---|
| **EMERGENT** | 1109 |
| **NON-EMERGENT** | 444 |

| | |
|---|---|
| **CANCELLED ENROUTE** | 120 |

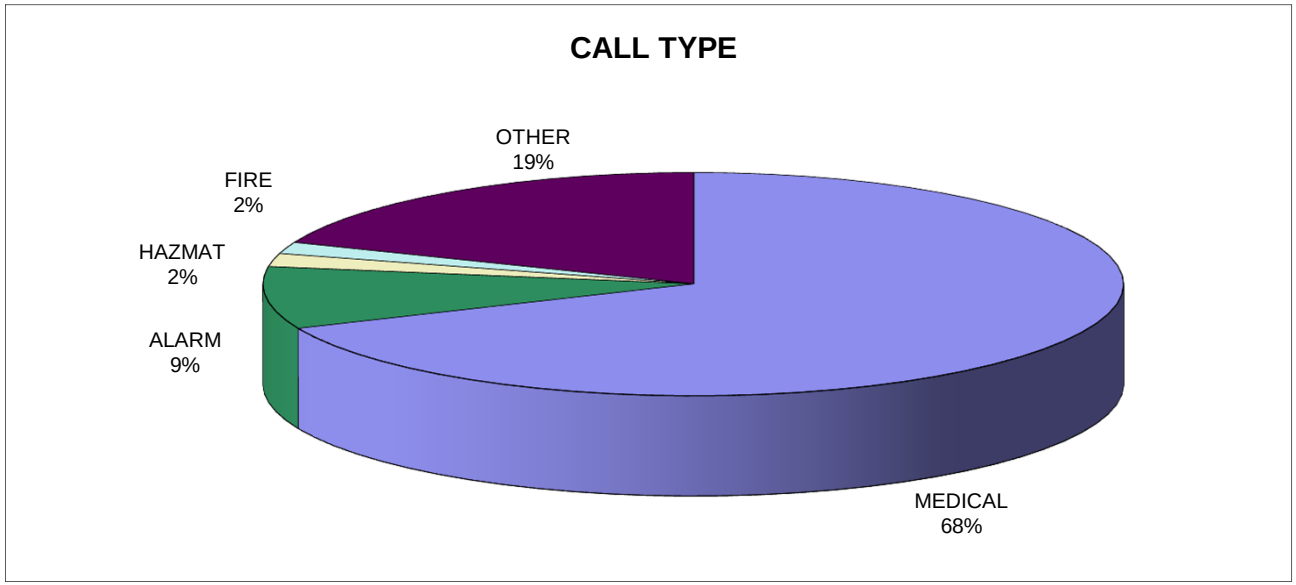


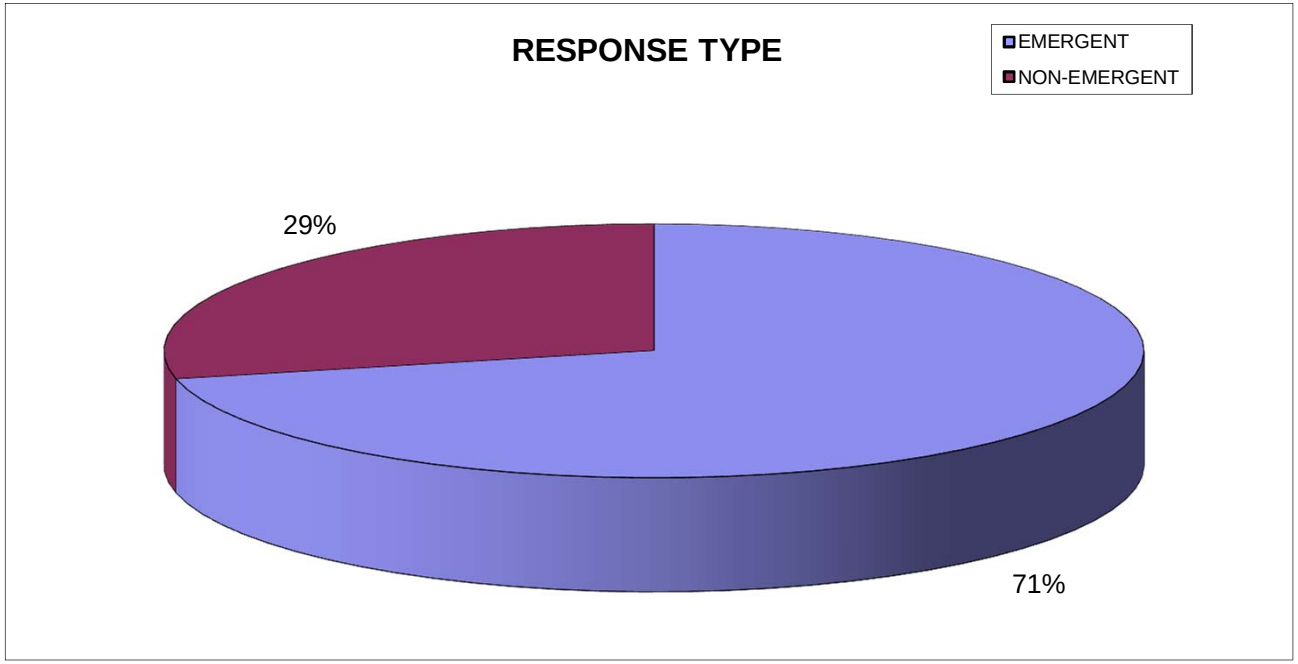

## EMERGENT RESPONSES

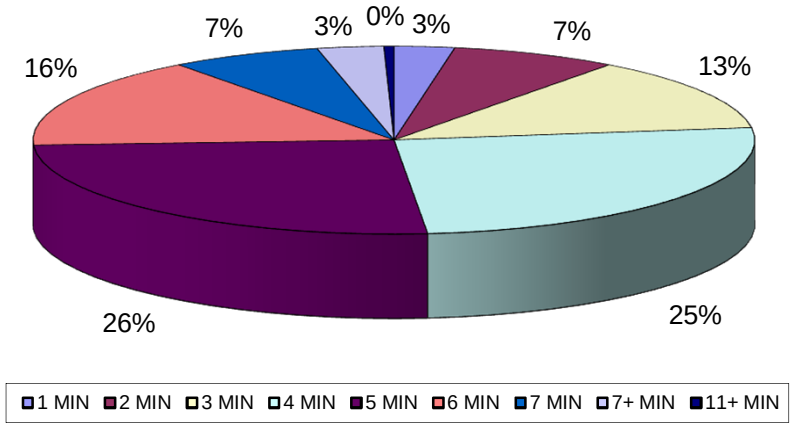


| MINUTES | 1 MIN | 2 MIN | 3 MIN | 4 MIN | 5 MIN | 6 MIN | 7 MIN | 7+ MIN | 11+ MIN |
|---|---|---|---|---|---|---|---|---|---|
| NUMBER OF CALLS | 30 | 83 | 141 | 284 | 284 | 174 | 75 | 33 | 5 |

* Does not include out of district responses

**AVERAGE RESPONSE TIME** **4.5 minutes**

## COMPLIANCE FOR EMERGENT RESPONSES LESS THAN 7 MINUTES

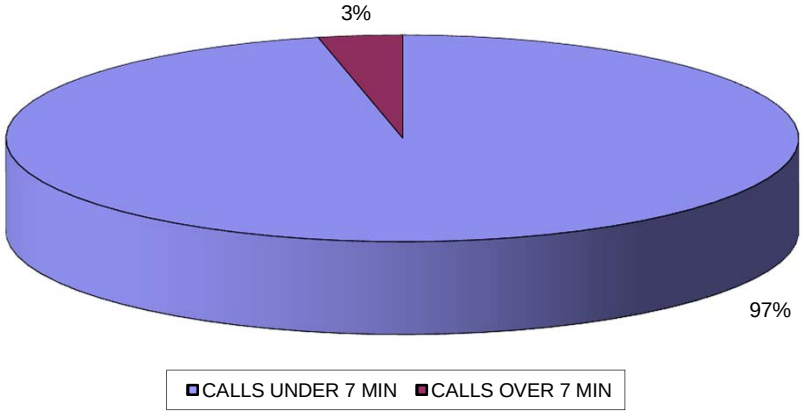


**CALLS UNDER 7 MIN** 1071
**CALLS OVER 7 MIN** 38

*** Occurances of multiple calls within a 1 hour period:** **359**

LAFAYETTE FIRE
DEPARTMENT

2011

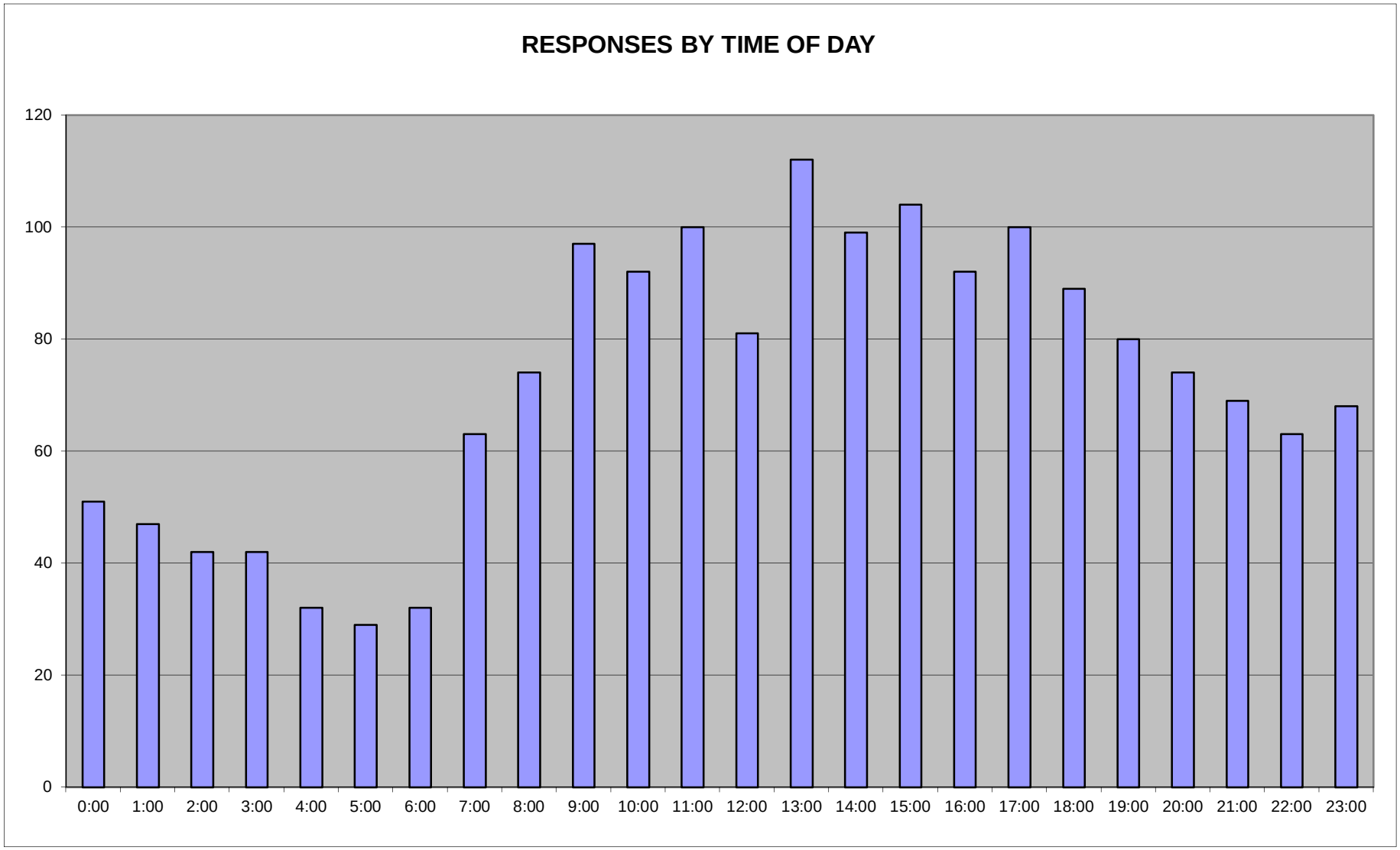


| TIME | 0:00 | 1:00 | 2:00 | 3:00 | 4:00 | 5:00 | 6:00 | 7:00 | 8:00 | 9:00 | 10:00 | 11:00 | 12:00 | 13:00 | 14:00 | 15:00 | 16:00 | 17:00 | 18:00 | 19:00 | 20:00 | 21:00 | 22:00 | 23:00 |
|---|---|---|---|---|---|---|---|---|---|---|---|---|---|---|---|---|---|---|---|---|---|---|---|---|
| CALLS | 51 | 47 | 42 | 42 | 32 | 29 | 32 | 63 | 74 | 97 | 92 | 100 | 81 | 112 | 99 | 104 | 92 | 100 | 89 | 80 | 74 | 69 | 63 | 68 |

LAFAYETTE FIRE
DEPARTMENT

2011

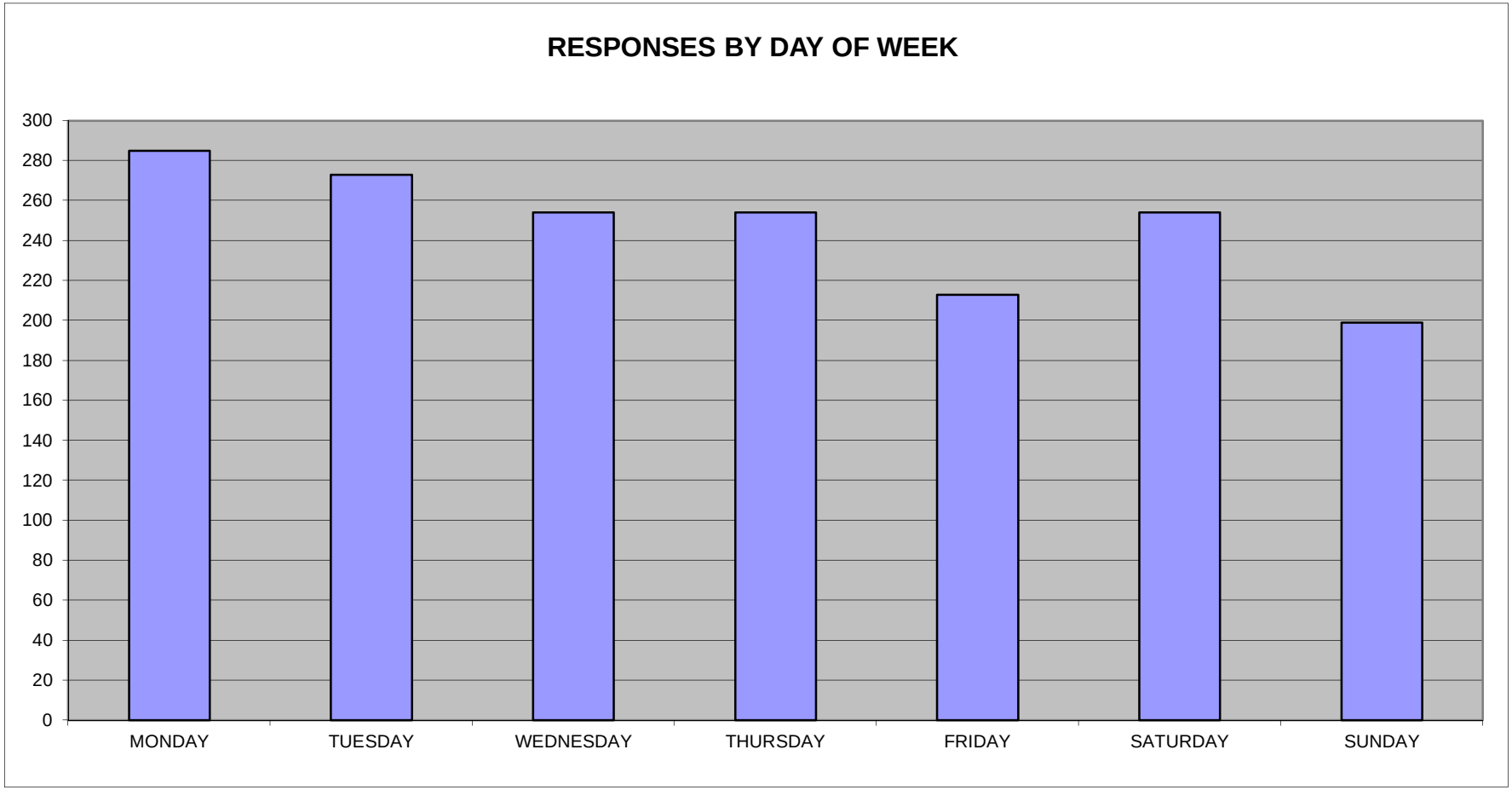


| DAY | MONDAY | TUESDAY | WEDNESDAY | THURSDAY | FRIDAY | SATURDAY | SUNDAY |
|---|---|---|---|---|---|---|---|
| CALLS | 285 | 273 | 254 | 254 | 213 | 254 | 199 |

LAFAYETTE FIRE DEPARTMENT

# RESPONSES BY MONTH

2011

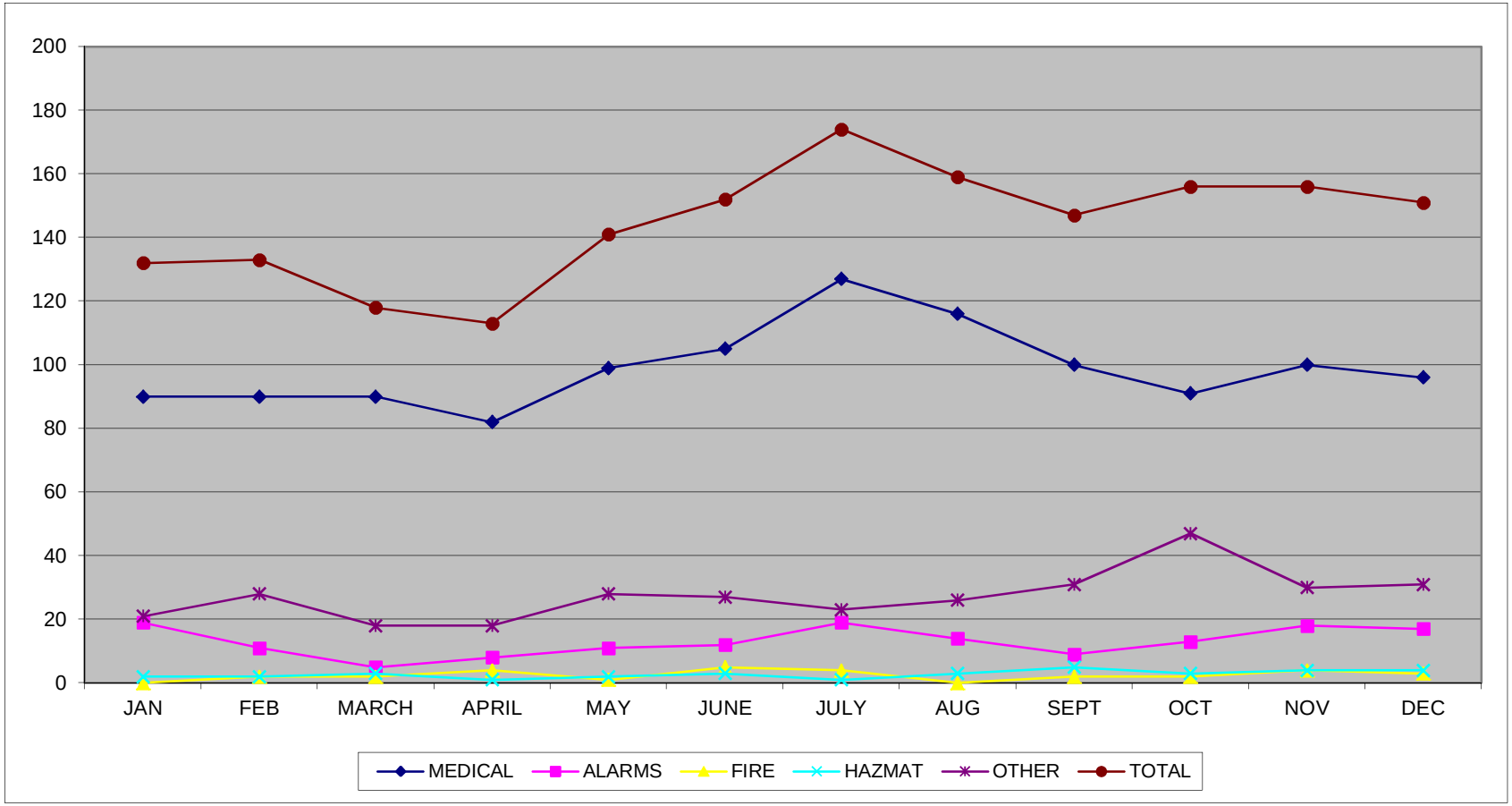


| **MONTH** | JAN | FEB | MARCH | APRIL | MAY | JUNE | JULY | AUG | SEPT | OCT | NOV | DEC | **TOTALS** |
|---|---|---|---|---|---|---|---|---|---|---|---|---|---|
| MEDICAL | 90 | 90 | 90 | 82 | 99 | 105 | 127 | 116 | 100 | 91 | 100 | 96 | 1186 |
| ALARMS | 19 | 11 | 5 | 8 | 11 | 12 | 19 | 14 | 9 | 13 | 18 | 17 | 156 |
| FIRE | 0 | 2 | 2 | 4 | 1 | 5 | 4 | 0 | 2 | 2 | 4 | 3 | 29 |
| HAZMAT | 2 | 2 | 3 | 1 | 2 | 3 | 1 | 3 | 5 | 3 | 4 | 4 | 33 |
| OTHER | 21 | 28 | 18 | 18 | 28 | 27 | 23 | 26 | 31 | 47 | 30 | 31 | 328 |
| **TOTAL** | 132 | 133 | 118 | 113 | 141 | 152 | 174 | 159 | 147 | 156 | 156 | 151 | **1732** |

**Number of Responses Outside of District as Mutual Aid** 82

**Number of Responses from Outside Agencies into LFD District as Mutual Aid** 77

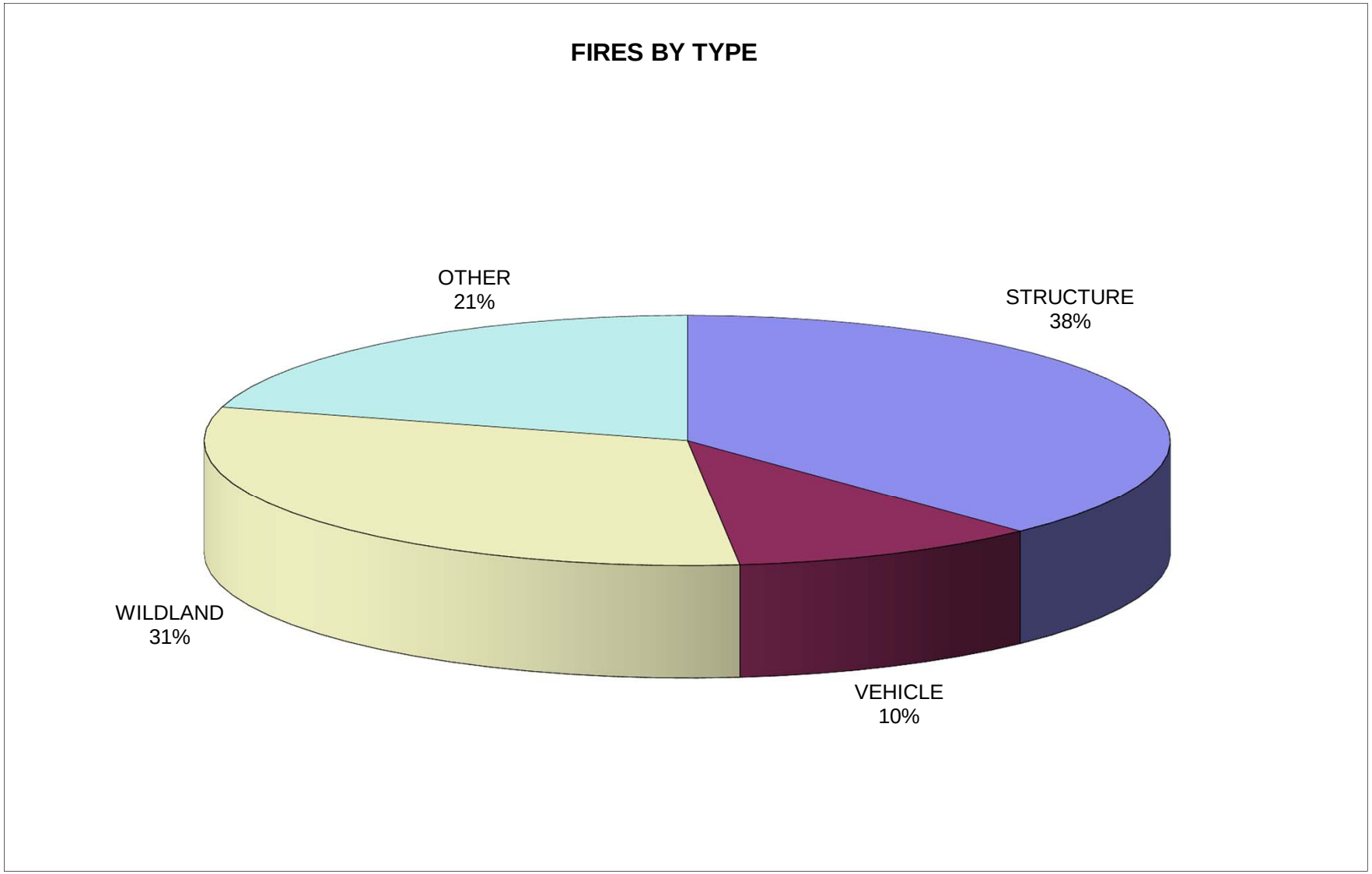


| | |
|---|---|
| **STRUCTURE** | 11 |
| **VEHICLE** | 3 |
| **WILDLAND** | 9 |
| **OTHER** | 6 |

LAFAYETTE FIRE DEPARTMENT

FIRE RESPONSES

2011

| DATE | INCIDENT | ADDRESS | TYPE | DETAIL |
|---|---|---|---|---|
| 2/5/2011 | 162 | 715 Avalon Ave | Structure | Working residential - heavy smoke / flame damage |
| 2/17/2011 | 221 | Geneseo St & Longmont Ave | Other | Items burning in back of pick up truck |
| 3/9/2011 | 293 | 16th & Pearl St | Structure | Mutual Aid for Boulder on a commercial structure / Overhaul |
| 3/25/2011 | 362 | 374 Wheat Berry Dr | Other | Mutual Aid for Mountain View on an oven fire (contained) |
| 4/11/2011 | 427 | 588 N 287 | Vehicle | Engine compartment fire |
| 4/20/2011 | 462 | 1416 Cypress Cir | Other | Smoldering trash / weeds set by kids |
| 4/26/2011 | 480 | 489 N 287 | Other | Commercial oven fire contained to oven (bagels) |
| 4/26/2011 | 482 | 11990 South Boulder Rd | Structure | Fully involved trailer controlled with interior attack |
| 5/8/2011 | 527 | Arapahoe Rd & 95th St | Wildland | 20'x20' grass fire from blown transformer |
| 6/7/2001 | 673 | Burlington Ave & Geneseo St | Wildland | 100'x100' grass fire |
| 6/15/2011 | 723 | Highway 7 & County Line Rd | Wildland | 5 acre grass / cattail fire |
| 6/16/2011 | 731 | 555 Aspen Ridge Dr | Wildland | 20'x20' grass fire |
| 6/26/2011 | 772 | Left Hand Canyon | Wildland | Mutual Aid Maxwell Fire - 100 acres - Type III Incident |
| 6/29/2011 | 784 | 907 Quintana Dr | Structure | Mutual Aid for Mountain View on a basement fire |
| 7/4/2011 | 814 | 1600 Caria Dr | Wildland | Small spot fire at fireworks launch site |
| 7/11/2011 | 852 | 1292 Doric Dr | Other | Refrigerator fire - Dust ignited |
| 7/19/2011 | 899 | 287 & South Boulder Rd | Vehicle | Engine compartment fire - nearly out upon arrival |
| 7/29/2011 | 953 | 1999 95th St | Wildland | 50' x 50' grass fire |
| 9/5/2011 | 1154 | 1398 Reliance Ct | Structure | Mutual Aid for Mountain View - Truck work on a deck fire |
| 9/28/2011 | 1255 | 128th & Indiana St | Wildland | Mutual Aid for North Metro - vehicle failed en route |
| 10/4/2011 | 1282 | 645 Main St | Structure | Mutual Aid for Mountain View - Garage fire |
| 10/252011 | 1389 | 320 Kattel St | Structure | Mutual Aid for Mountain View - Fully involved small out building |
| 11/7/2011 | 1457 | 560 Pierce St | Structure | Mutual Aid for Mountain View - Fully involved detached garage |
| 11/13/2011 | 1490 | 111th & Cabrini Dr | Wildland | Smoldering Landscaping Mulch |
| 11/14/2011 | 1494 | 10758 Highway 7 | Structure | Mutual Aid for Allenspark - Camp Malo Conference Cnt Fire |
| 11/27/2011 | 1553 | 216 Sedge Way | Structure | Wood Stove with extension into ceiling |
| 12/9/2011 | 1630 | 410 E Baseline Rd | Structure | Fully involved detached garage with vehicle inside |
| 12/16/2011 | 1654 | 287 & Isabelle Rd | Other | Mutual Aide for Louisville - Large hay bail pile fire |
| 12/16/2011 | 1657 | 697 Carr Ave | Vehicle | Small fire in the engine compartment |

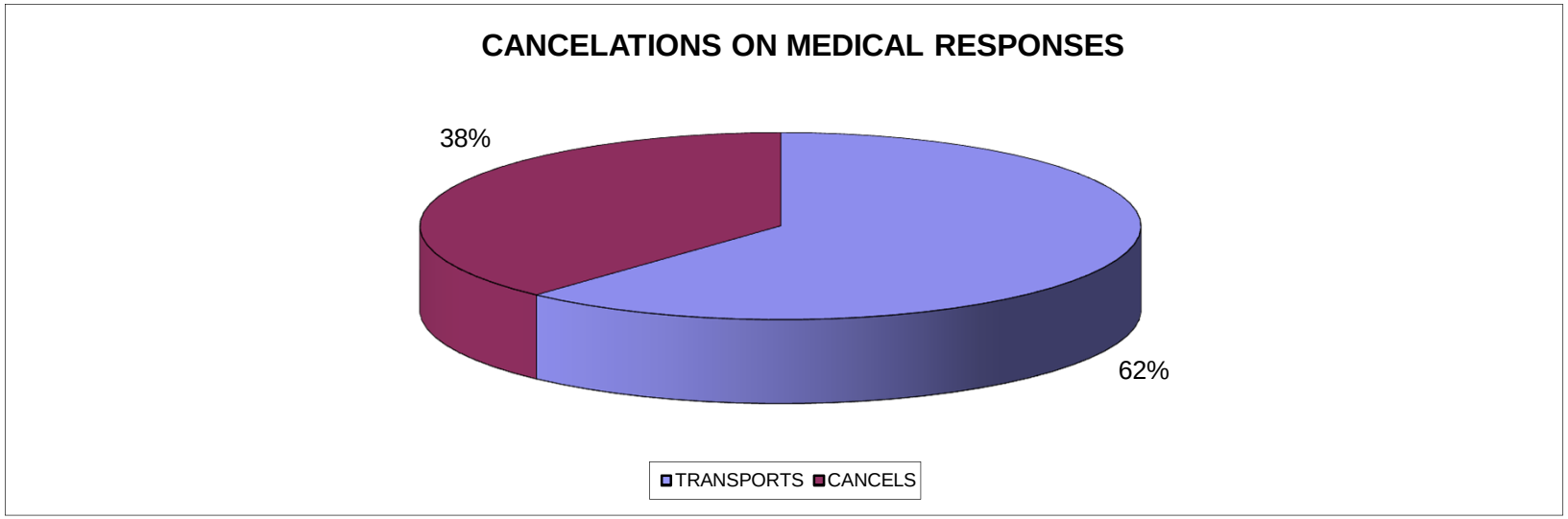


| | |
|---|---|
| **TRANSPORTS** | 733 |
| **CANCELS** | 453 |

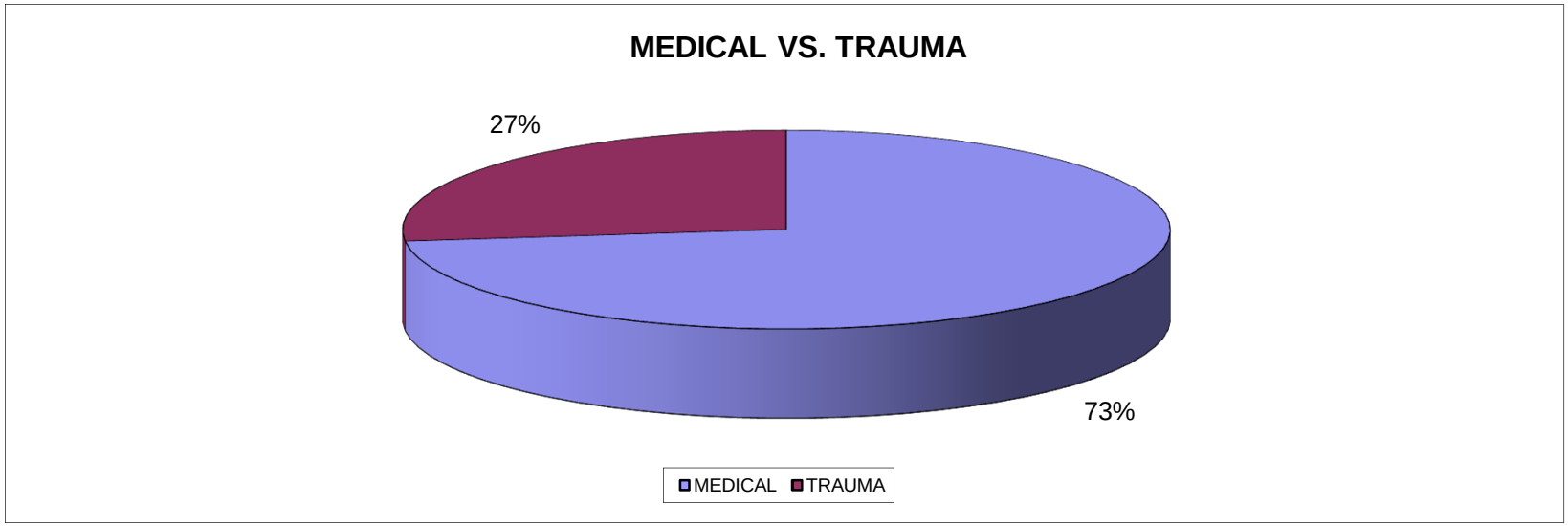


| | | | |
|---|---|---|---|
| **MEDICAL** | 867 | | |
| **TRAUMA** | 319 | **Number of MVA's within Trauma** | 155 |

LAFAYETTE FIRE
DEPARTMENT

2011

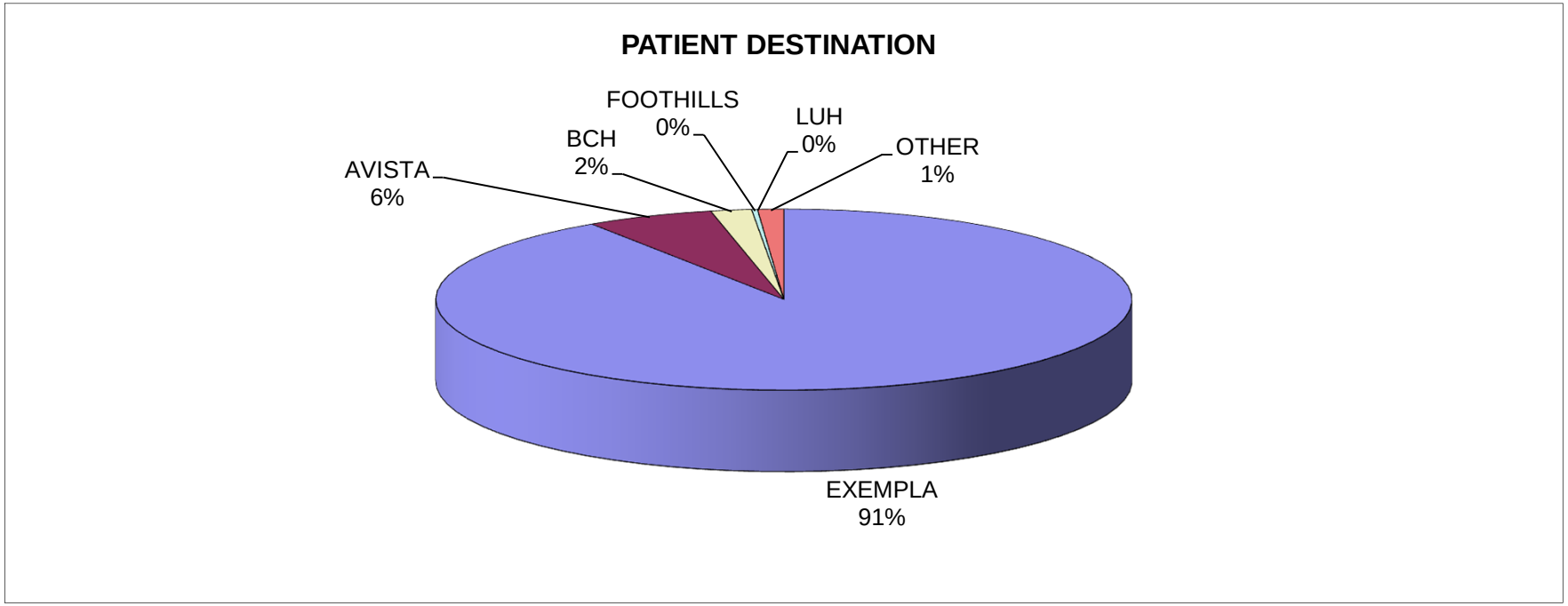


| | |
|---|---|
| **EXEMPLA** | 671 |
| **AVISTA** | 44 |
| **BCH** | 14 |
| **FOOTHILLS** | 2 |
| **LUH** | 0 |
| **OTHER** | 9 |

**MISCELLANEOUS EMS INFORMATION 2011**

| | | |
|---|---|---|
| Total Transports | 749 | |
| Aid Received Transports | 50 | |
| Aid Given Transports | 18 | |
| Helicopter Transports | 5 | |
| # Multiple Transport Calls | 16 | |
| # Cardiac Arrests Treated | 5 | |
| Cardiac Arrest "Saves" | 3 | = **60%** |
| Total Emergent Returns | 49 | |
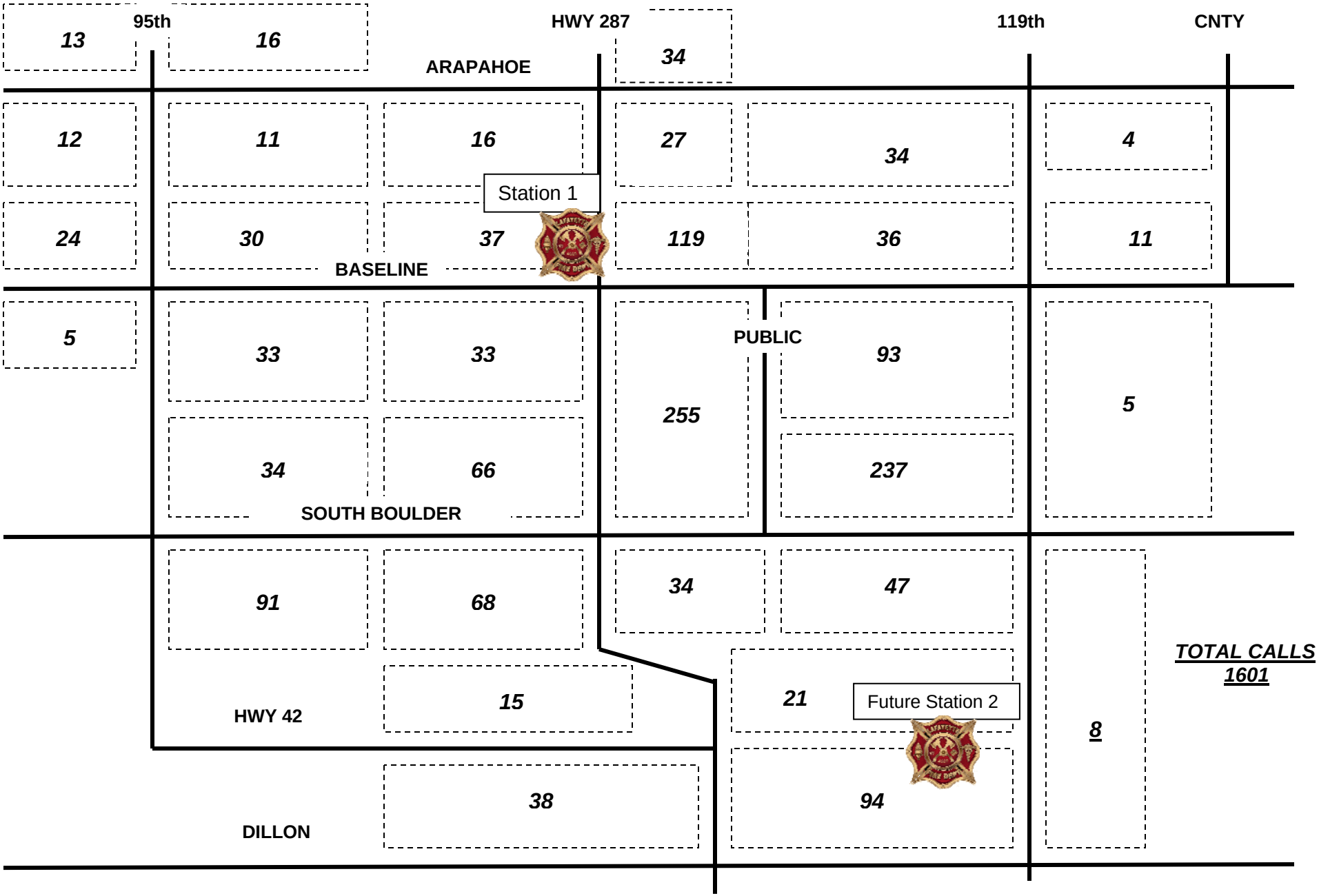
# RESPONSE LOCATION – 2011